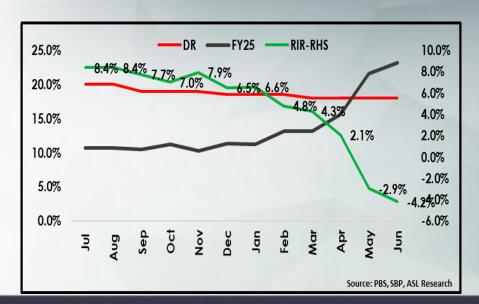
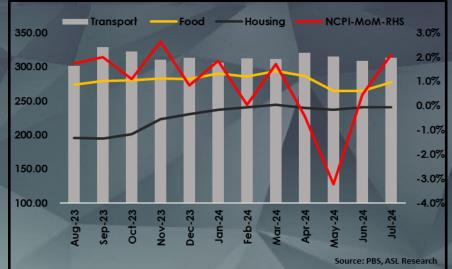
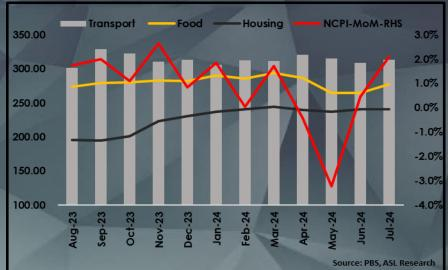
National Consumer Price Index (NCPI)- Jul'24

Key NCPI Drivers	Weights	Jun-24	Jul-24	Jul-23	МоМ	YoY
General	100%	255.9	261.3	235.2	2.1%	11.1%
Food & Non-alcoholic Bev.	34.6%	264.3	276.7	272.4	4.7%	1.6%
Alcoholic Bev. & Tobacco	1.0%	377.5	383.4	358.2	1.6%	7.0%
Clothing & Footwear	8.6%	241.7	243.8	206.3	0.9%	18.2%
Housing, Elect. & Gas	23.6%	240.2	240.3	191.8	0.1%	25.3%
Furnishing & Household	4.1%	268.3	269.8	242.9	0.5%	11.1%
Health	2.8%	244.6	248.5	208.6	1.6%	19.1%
Transport	5.9%	308.2	312.5	278.6	1.4%	12.2%
Communication	2.2%	134.5	134.6	118.8	0.1%	13.3%
Recreation & Culture	1.6%	269.0	270.5	245.3	0.5%	10.2%
Education	3.8%	199.6	199.7	172.3	0.1%	15.9%
Restaurants & Hotels	6.9%	266.5	269.3	242.2	1.0%	11.2%
Miscellaneous Goods	4.9%	284.9	288.4	251.7	1.2%	14.6%

Source: PBS, ASL Research



















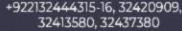






Room 806-814, 8th Floor, Pakistan Stock Exchange, Building, Stock Exchange Road, Karachi, Pakistan





ADAM SECURITIES LIMITED

(Formerly Adam Securities (Pvt) Limited) TREC Holder Pakistan Stock Exchange Limited

REP-048

